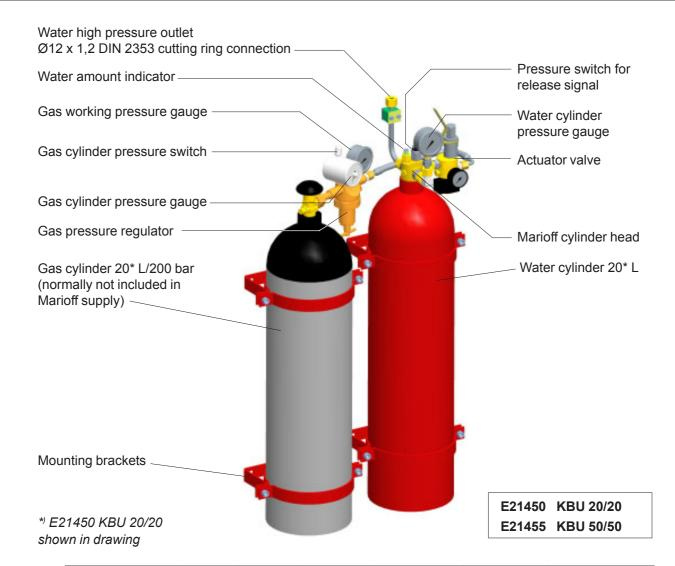


Technical Data Sheet TE0974

Deep fat fryer units KBU 20/20 & KBU 50/50

Stock codes E21450 and E21455

25 Oct 2005



Model	Length [mm]	Width** [mm]	Height [mm]	Mass (dry) [kg]	Mass (wet) [kg]	Max. water output
KBU 20/20	218	~603	~988			20 L
KBU 50/50	242	~624	~1696			50 L

^{**)} Width depends on the installation

Description

KBU consists of water cylinder fully interconnected and powered by a pressurized gas cylinder. The gas cylinder is not supplied as local cylinders are recommended because of the national regulations. In stand-by situation, the water cylinder and the piping system are not pressurized. Upon actuation the unit will discharge on a continuous basis through the stainless steel piping and the HI-FOG spray heads.

The system activation can be done remotely or manually depending on the actuator valve. Once released, the gas forces the water from cylinders to piping system and to spray heads. The discharge time is depending on the k-factor of the spray heads connected.

For further information, see related documents: KBU 20/20

Dimensional Drawing no. DHAUNW001709A

KBU 50/50

Dimensional Drawing no. DHAUNW001710A



Marioff Corporation Oy, P.O. Box 25, Hakamäenkuja 4, FIN-01511 Vantaa, Finland, tel +358 9 870 851, fax +358 9 8708 5399, e-mail info@marioff.fi, www.hi-fog.com

Technical Data Sheet TE0974

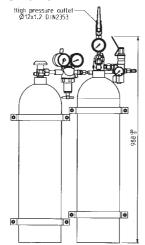


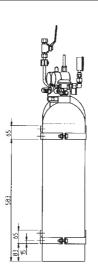
Deep fat fryer units KBU 20/20 & KBU 50/50

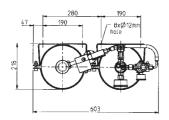
Stock codes E21450 and E21455


25 Oct 2005

E21450 KBU 20/20

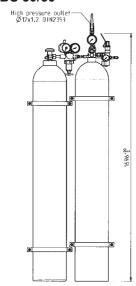




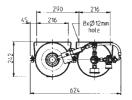


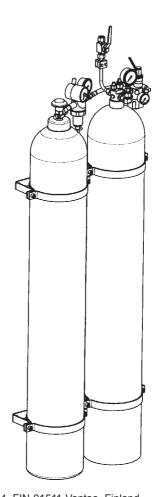


E21455 KBU 50/50









Marioff Corporation Oy, P.O. Box 25, Hakamäenkuja 4, FIN-01511 Vantaa, Finland, tel +358 9 870 851, fax +358 9 8708 5399, e-mail info@marioff.fi, www.hi-fog.com